# **EVERFAB**

Curtain Rod Detail (See Page 2)

0

Project Name	Customer Name
Quote Number	Date
Customization	

#### **Standard Features**

Type Color Exterior Dimensions Materials Approximate Weight One-piece curbed shower stall White 51"W x 41-3/8"D x 79-1/4"H Gel coat and fiberglass composite 145 lbs

#### **Certifications and Accessibility Code Compliance**



Universal Plumbing Code







HUD / FHA



ICC A117.1 - 2017 ANSI Type B

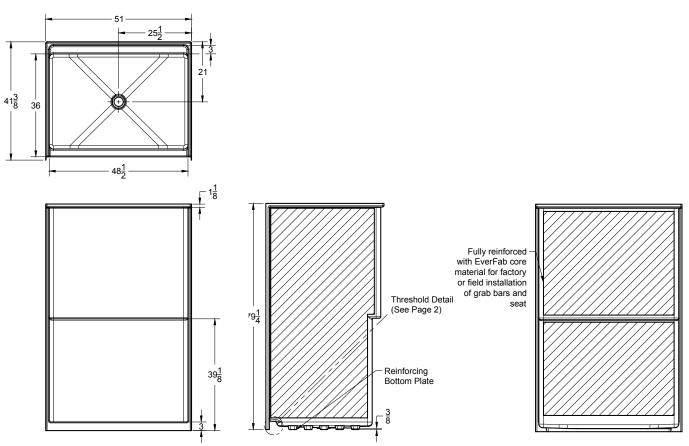
ANS

## Warranty

30 Year Limited

### Refinforcement

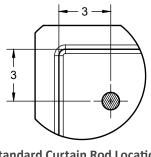
Reinforced with EverFab's unique composite core material according to FHA and ANSI Type B Unit requirements

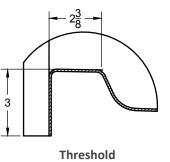


Due to the nature of the material, all measurements may vary by  $\pm 3/8''$ . Dimensions needed for site preparation should be measured from the unit. EverFab | SS5141B Submittal Sheet Page 1

# EVERFAB

#### **Additional Details**





**Standard Curtain Rod Location** 

### **Architectural Specifications**

A. Shower Stall:

- 1. Model: No. SS5141B
- 2. Description: One-piece shower stall with reinforcing bottom plate, slip-resistant floor, and inorganic composite reinforcement capable of meeting FHA and ANSI Type B Unit accessibility requirements
- 3. Exterior dimensions: 51 inches wide x 41-3/8 inches deep x 79-1/4 inches high
- 4. Rough-in: +1/8" -0" nominal dimensions
- 5. Optional Accessories: Furnish with [curtain rod], [shower curtain], [recessed soap dish], [composite corner shelf], [shower slide-bar kit], [EverFab tub-wrap], [shower drain], [18" grab bar], [24" grab bar], [folding seat]. If applicable, please indicate location of additional accessories on drawing
- Accessory Style: [A0 No Accessories], [Standard Thru-Bolted], [Flanged], [Elite Series], [Anti-Ligature], [Custom] 6.
- 7. Accessory Finish: [A0 No Accessories], [Standard Satin Stainless], [Matte Black], [Polished Stainless] [White], [Custom]

Optional Accessories <sup>†</sup>	
Curtain Rod	Shower Drain
Shower Curtain	□ 18" grab bar
Recessed Soap Dish	24" grab bar
Composite Corner Shelf	Folding seat
Shower Slide-Bar Kit	
EverFab Tub-Wrap	

Acce	essory Style	Accessory Finish
Tł	hu-bolted (Standard)	Satin Stainless (Standard)
🗆 Fl	langed	Matte Black
🗆 El	lite Series	Polished Stainless
	nti-ligature	U White
CI	ustom, please specify:	Custom, please specify:

tlf applicable, please select accessory style and finish from options above. If custom, please also indicate desired location(s) on drawing.