

Project Name	Customer Name	
Quote Number	Date	
Customization		

Standard Features

Type One-piece tub-shower stall with above

floor plumbing. Available in left or right

hand configuation.

Color White

Exterior Dimensions 60"W x 32"D x 74-1/2"H

Materials Gel coat and fiberglass composite

Approximate Weight 130 lbs

Certifications and Accessibility Code Compliance









ADA







Universal Plumbing Code

CSA B45.5-11 / IAPMO Z124-2017

HUD / FHA California Title 24

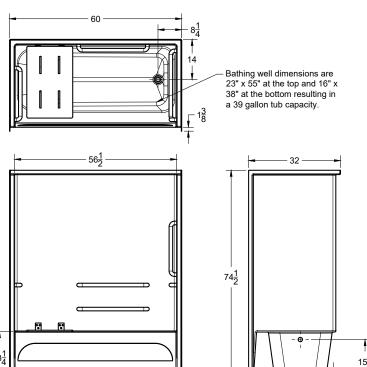
ICC A117.1 - 2017 ANSI Type A

Warranty

30 Year Limited

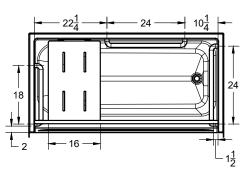
Refinforcement

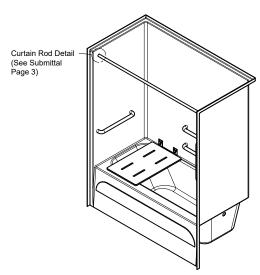
Fully reinforced with EverFab's unique composite core material which allows for factory or field installation of ADA compliant grab bars and seat

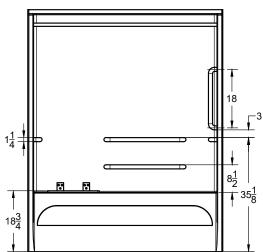


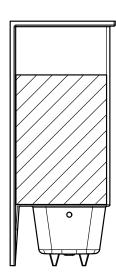
Reinforcing Bottom Plate

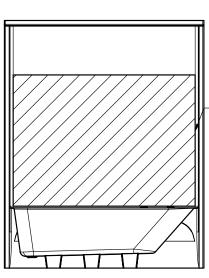
ADA Accessory Dimensions











Reinforced with EverFab core material for factory or field installation of grab bars and seat

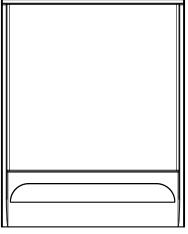
Architectural Specifications

A. Shower Stall:

- 1. Model: No. TS6032TA-L/R
- 2. Description: One-piece tub-shower stall with reinforcing bottom plate, slip-resistant floor, and inorganic composite reinforcement for placement of grab bars and seat
- 3. Exterior dimensions: 60 inches wide x 32 inches deep x 74-1/2 inches high
- 4. Rough-in: +1/8" -0" nominal dimensions
- 5. Optional Accessories: Furnish with [curtain rod], [shower curtain], [recessed soap dish], [composite corner shelf], [shower slide-bar kit], [EverFab tub-wrap], [shower drain], [18" grab bar], [24" grab bar], [folding seat]. If applicable, please indicate location of additional accessories on drawing
- 6. Accessory Style: [A0 No Accessories], [Standard Thru-Bolted], [Flanged], [Elite Series], [Anti-Ligature], [Custom]
- 7. Accessory Finish: [A0 No Accessories], [Standard Satin Stainless], [Matte Black], [Polished Stainless] [White], [Custom]

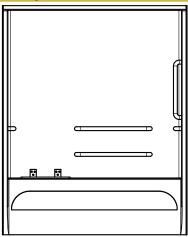


ADA Accessory Configurations (number following 'A' indicates configuration)





No Accessories



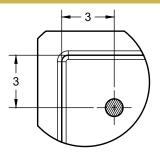
TS6032A1-R

[4] 18-24" horizontal grab bars

Seat

18" vertical grab bar

Additional Details



Standard Curtain Rod Location



Standard Threshold Models

M	odel Number	(4) Pre-Installed 18-24" Horizontal Grab Bars	Pre-Installed 18" Vertical Grab Bar	Pre-Installed Folding Seat	Accessibility Code Compliance	
	TS6032A0	No	No	No	Adaptable**	
	TS6032A1	Yes	Yes	Yes	ADA, HUD/FHA, ANSI, CA Title 24	
**Model is reinforced and canable of meeting accessibility code requirements with proper field-installation of grap bars and seat						

Drain Placement (indicated by '-L' or '-R' following model number)*						
☐ Left Hand	☐ Right Hand					
*Drain placement is determined as if outside the unit looking in. For clarity, a right hand model is shown in all drawings.						
Optional Accessories†						
☐ Curtain Rod	☐ Shower Drain					
☐ Shower Curtain	☐ 18" grab bar					
☐ Recessed Soap Dish	☐ 24" grab bar					
Composite Corner Shelf	☐ Custom grab bar, please specify:					
☐ Shower Slide-Bar Kit	☐ Folding seat					
☐ EverFab Tub-Wrap						
Accessory Style	Accessory Finish					
☐ Thu-bolted (Standard)	☐ Satin Stainless (Standard)					
Flanged	☐ Matte Black					
☐ Elite Series	☐ Polished Stainless					
☐ Anti-ligature	☐ White					
☐ Custom, please specify:	☐ Custom, please specify:					

[†]If applicable, please select accessory style and finish from options above. If custom, please also indicate desired location(s) on drawing.