

Project Name	Customer Name	
Quote Number	Date	
Customization		

Standard Features

Type One-piece tub-shower stall with shelf and

above floor plumbing. Available in left or

right hand configuation.

Color White

Exterior Dimensions 60"W x 32"D x 78-1/2"H

Materials Gel coat and fiberglass composite

Approximate Weight 135 lbs

Certifications and Accessibility Code Compliance















Universal Plumbing Code

CSA B45.5-11 / IAPMO Z124-2017

ADA

HUD / FHA California Title 24

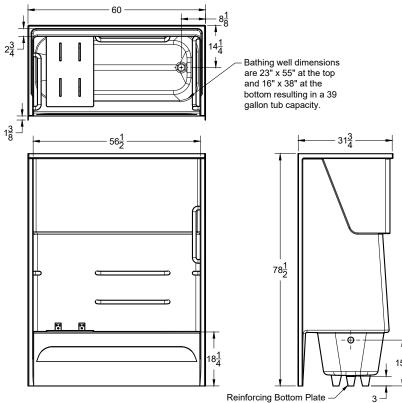
ICC A117.1 - 2017 ANSI Type A

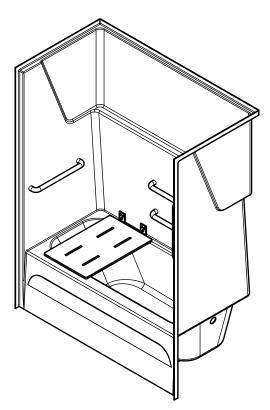
Warranty

30 Year Limited

Refinforcement

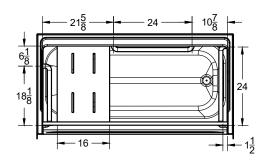
Fully reinforced with EverFab's unique composite core material which allows for factory or field installation of ADA compliant grab bars and seat

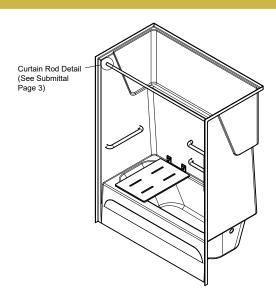


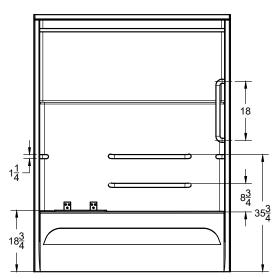


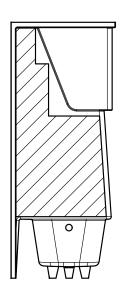
EverFab | TSS6032A-L/R Submittal Sheet

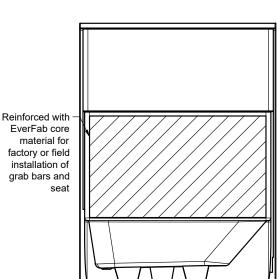
ADA Accessory Dimensions











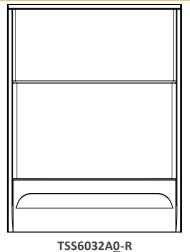
Architectural Specifications

A. Shower Stall:

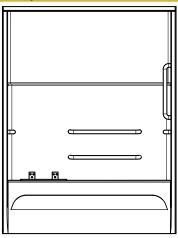
- 1. Model: No. TSS6032A-L/R
- 2. Description: One-piece tub-shower stall with reinforcing bottom plate, slip-resistant floor, soap ledge, and inorganic composite reinforcement for placement of grab bars and seat
- 3. Exterior dimensions: 60 inches wide x 32 inches deep x 78-1/2 inches high
- 4. Rough-in: +1/8" -0" nominal dimensions
- 5. Accessibility Accessories: [A0] [A1] [Custom] accessory configuration
- 6. Optional Accessories: Furnish with [curtain rod], [shower curtain], [recessed soap dish], [composite corner shelf], [shower slide-bar kit], [EverFab tub-wrap], [shower drain], [18" grab bar], [24" grab bar], [custom grab bar], [folding seat]. If applicable, please indicate location of additional accessories on drawing
- 7. Accessory Style: [A0 No Accessories], [Standard Thru-Bolted], [Flanged], [Elite Series], [Anti-Ligature], [Custom]
- 8. Accessory Finish: [A0 No Accessories], [Standard Satin Stainless], [Matte Black], [Polished Stainless] [White], [Custom]



ADA Accessory Configurations (number following 'A' indicates configuration)



No Accessories



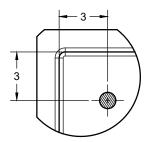
TSS6032A<u>1</u>-R

[4] 18-24" horizontal grab bars

Seat

18" vertical grab bar

Additional Details



Standard Curtain Rod Location



Standard Threshold Models

M	odel Number	(4) Pre-Installed 18-24" Horizontal Grab Bars	Pre-Installed 18" Vertical Grab Bar	Pre-Installed Folding Seat	Accessibility Code Compliance	
	TSS6032A0	No	No	No	Adaptable**	
	TSS6032A1	Yes	Yes	Yes	ADA, HUD/FHA, ANSI, CA Title 24	
**Model is reinforced and capable of meeting accessibility code requirements with proper field-installation of grab bars and seat						
Drain Placement (indicated by '-L' or '-R' following model number)*						
	eft Hand Right Hand					

*Drain placement is determined as if outside the unit looking in. For clarity, a right hand model is shown in all drawings.

Optional Accessories†	
☐ Curtain Rod	☐ Shower Drain
☐ Shower Curtain	☐ 18" grab bar
☐ Recessed Soap Dish	☐ 24" grab bar
☐ Composite Corner Shelf	☐ Custom grab bar, please specify:
☐ Shower Slide-Bar Kit	☐ Folding seat
☐ EverFab Tub-Wrap	
Accessom, Chulo	Accessory, Finish

Accessory Style	Accessory Finish
☐ Thu-bolted (Standard)	☐ Satin Stainless (Standard)
Flanged	☐ Matte Black
☐ Elite Series	☐ Polished Stainless
☐ Anti-ligature	☐ White
☐ Custom, please specify:	☐ Custom, please specify:

[†]If applicable, please select accessory style and finish from options above. If custom, please also indicate desired location(s) on drawing.